# **Data Mining: Introduction**

Lecture Notes for Chapter 1

Introduction to Data Mining
by
Tan, Steinbach, Kumar

© Tan,Steinbach, Kumar

Introduction to Data Mining

4/18/2004

1

# **Why Mine Data? Commercial Viewpoint**

- Lots of data is being collected and warehoused
  - Web data, e-commerce
  - purchases at department/ grocery stores
  - Bank/Credit Card transactions



- Computers have become cheaper and more powerful
- Competitive Pressure is Strong
  - Provide better, customized services for an edge (e.g. in Customer Relationship Management)

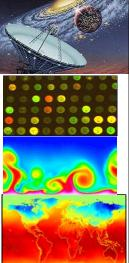
© Tan,Steinbach, Kumar

Introduction to Data Mining

4/18/2004

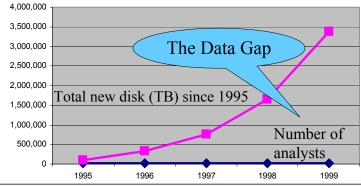
#### Why Mine Data? Scientific Viewpoint

- Data collected and stored at enormous speeds (GB/hour)
  - remote sensors on a satellite
  - telescopes scanning the skies
  - microarrays generating gene expression data
  - scientific simulations generating terabytes of data
- Traditional techniques infeasible for raw data
- Data mining may help scientists
  - in classifying and segmenting data
  - in Hypothesis Formation



#### **Mining Large Data Sets - Motivation**

- There is often information "hidden" in the data that is not readily evident
- Human analysts may take weeks to discover useful information
- Much of the data is never analyzed at all

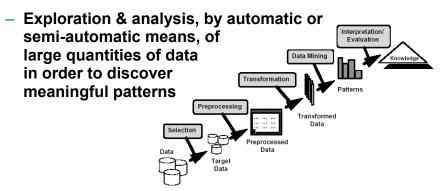


From: R. Grossman, C. Kamath, V. Kumar, "Data Mining for Scientific and Engineering Applications"

### What is Data Mining?

#### Many Definitions

 Non-trivial extraction of implicit, previously unknown and potentially useful information from data



© Tan,Steinbach, Kumar

Introduction to Data Mining

4/18/2004

5

# What is (not) Data Mining?

#### What is not Data Mining?

- Look up phone number in phone directory
- Query a Web search engine for information about "Amazon"

# What is Data Mining?

- Certain names are more prevalent in certain US locations (O'Brien, O'Rurke, O'Reilly... in Boston area)
- Group together similar documents returned by search engine according to their context (e.g. Amazon rainforest, Amazon.com,)

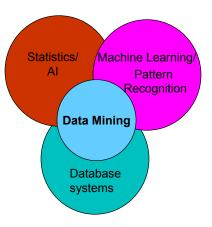
© Tan,Steinbach, Kumar

Introduction to Data Mining

4/18/2004

# **Origins of Data Mining**

- Draws ideas from machine learning/Al, pattern recognition, statistics, and database systems
- Traditional Techniques may be unsuitable due to
  - Enormity of data
  - High dimensionality of data
  - Heterogeneous, distributed nature of data



© Tan,Steinbach, Kumar

Introduction to Data Mining

4/18/2004

7

### **Data Mining Tasks**

- Prediction Methods
  - Use some variables to predict unknown or future values of other variables.
- Description Methods
  - Find human-interpretable patterns that describe the data.

From [Fayyad, et.al.] Advances in Knowledge Discovery and Data Mining, 1996

© Tan,Steinbach, Kumar

Introduction to Data Mining

4/18/2004

#### **Data Mining Tasks...**

- Classification [Predictive]
- Clustering [Descriptive]
- Association Rule Discovery [Descriptive]
- Sequential Pattern Discovery [Descriptive]
- Regression [Predictive]
- Deviation Detection [Predictive]

© Tan,Steinbach, Kumar

Introduction to Data Mining

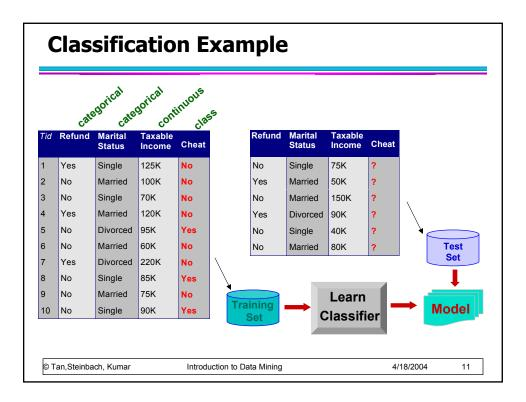
4/18/2004

С

### **Classification: Definition**

- Given a collection of records (training set)
  - Each record contains a set of attributes, one of the attributes is the class.
- Find a model for class attribute as a function of the values of other attributes.
- Goal: <u>previously unseen</u> records should be assigned a class as accurately as possible.
  - A test set is used to determine the accuracy of the model. Usually, the given data set is divided into training and test sets, with training set used to build the model and test set used to validate it.

© Tan,Steinbach, Kumar



# **Classification: Application 1**

- Direct Marketing
  - Goal: Reduce cost of mailing by targeting a set of consumers likely to buy a new cell-phone product.
  - Approach:
    - Use the data for a similar product introduced before.
    - We know which customers decided to buy and which decided otherwise. This {buy, don't buy} decision forms the class attribute.
    - Collect various demographic, lifestyle, and companyinteraction related information about all such customers.
      - Type of business, where they stay, how much they earn, etc.
    - Use this information as input attributes to learn a classifier model.

From [Berry & Linoff] Data Mining Techniques, 1997

# **Classification: Application 2**

- Fraud Detection
  - Goal: Predict fraudulent cases in credit card transactions.
  - Approach:
    - Use credit card transactions and the information on its account-holder as attributes.
      - When does a customer buy, what does he buy, how often he pays on time, etc
    - Label past transactions as fraud or fair transactions. This forms the class attribute.
    - Learn a model for the class of the transactions.
    - Use this model to detect fraud by observing credit card transactions on an account.

© Tan,Steinbach, Kumar

Introduction to Data Mining

4/18/2004

13

# **Classification: Application 3**

- Customer Attrition/Churn:
  - Goal: To predict whether a customer is likely to be lost to a competitor.
  - Approach:
    - Use detailed record of transactions with each of the past and present customers, to find attributes.
      - How often the customer calls, where he calls, what time-of-the day he calls most, his financial status, marital status, etc.
    - Label the customers as loyal or disloyal.
    - Find a model for loyalty.

From [Berry & Linoff] Data Mining Techniques, 1997

© Tan,Steinbach, Kumar Introduction to Data Mining

# **Classification: Application 4**

- Sky Survey Cataloging
  - Goal: To predict class (star or galaxy) of sky objects, especially visually faint ones, based on the telescopic survey images (from Palomar Observatory).
    - 3000 images with 23,040 x 23,040 pixels per image.
  - Approach:
    - Segment the image.
    - Measure image attributes (features) 40 of them per object.
    - Model the class based on these features.
    - Success Story: Could find 16 new high red-shift quasars, some of the farthest objects that are difficult to find!

From [Fayyad, et.al.] Advances in Knowledge Discovery and Data Mining, 1996

© Tan,Steinbach, Kumar

Introduction to Data Mining

4/18/2004

15

#### **Classifying Galaxies** Courtesy: http://aps.umn.edu Early Class: **Attributes:** Stages of Formation · Image features, Characteristics of light waves received, etc. Intermediate Late **Data Size:** • 72 million stars, 20 million galaxies • Object Catalog: 9 GB • Image Database: 150 GB © Tan,Steinbach, Kumar Introduction to Data Mining 4/18/2004

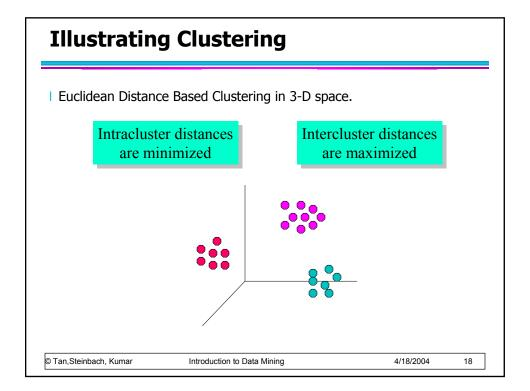
### **Clustering Definition**

- Given a set of data points, each having a set of attributes, and a similarity measure among them, find clusters such that
  - Data points in one cluster are more similar to one another.

17

- Data points in separate clusters are less similar to one another.
- Similarity Measures:
  - Euclidean Distance if attributes are continuous.
  - Other Problem-specific Measures.

© Tan, Steinbach, Kumar Introduction to Data Mining 4/18/2004



### **Clustering: Application 1**

- Market Segmentation:
  - Goal: subdivide a market into distinct subsets of customers where any subset may conceivably be selected as a market target to be reached with a distinct marketing mix.
  - Approach:
    - Collect different attributes of customers based on their geographical and lifestyle related information.
    - Find clusters of similar customers.
    - Measure the clustering quality by observing buying patterns of customers in same cluster vs. those from different clusters.

© Tan,Steinbach, Kumar

Introduction to Data Mining

4/18/2004

19

### **Clustering: Application 2**

- Document Clustering:
  - Goal: To find groups of documents that are similar to each other based on the important terms appearing in them.
  - Approach: To identify frequently occurring terms in each document. Form a similarity measure based on the frequencies of different terms. Use it to cluster.
  - Gain: Information Retrieval can utilize the clusters to relate a new document or search term to clustered documents.

© Tan,Steinbach, Kumar

# **Illustrating Document Clustering**

- Clustering Points: 3204 Articles of Los Angeles Times.
- Similarity Measure: How many words are common in these documents (after some word filtering).

Category	Total Articles	Correctly Placed
Financial	555	364
Foreign	341	260
National	273	36
Metro	943	746
Sports	738	573
Entertainment	354	278

© Tan, Steinbach, Kumar Introduction to Data Mining 4/18/2004 21

# Clustering of S&P 500 Stock Data

- Observe Stock Movements every day.
- Clustering points: Stock-{UP/DOWN}
- Similarity Measure: Two points are more similar if the events described by them frequently happen together on the same day.
  - We used association rules to quantify a similarity measure.

	Discovered Clusters	Industry Group
1	Applied-Matl-DOWN, Bay-Network-Down, 3-COM-DOWN, Cabletron-Sys-DOWN, CISCO-DOWN, HP-DOWN, DSC-Comm-DOWN, INTEL-DOWN, LISI-Logic-DOWN, Micron-Tech-DOWN, Texas-Inst-Down, Tellabs-Inc-Down, Natl-Semiconduct-DOWN, Oracl-DOWN, SGI-DOWN, Sun-DOWN	Technology1-DOWN
2	Apple-Comp-DOWN,Autodesk-DOWN,DEC-DOWN, ADV-Micro-Device-DOWN,Andrew-Corp-DOWN, Computer-Assoc-DOWN,Circuit-City-DOWN, Compaq-DOWN, EMC-Corp-DOWN, Gen-Inst-DOWN, Motorola-DOWN,Microsoft-DOWN,Scientific-Atl-DOWN	Technology2-DOWN
3	Fannie-Mae-DOWN,Fed-Home-Loan-DOWN, MBNA-Corp-DOWN,Morgan-Stanley-DOWN	Financial-DOWN
4	Baker-Hughes-UP, Dresser-Inds-UP, Halliburton-HLD-UP, Louisiana-Land-UP, Phillips-Petro-UP, Unocal-UP, Schlumberger-UP	Oil-UP

#### **Association Rule Discovery: Definition**

- Given a set of records each of which contain some number of items from a given collection;
  - Produce dependency rules which will predict occurrence of an item based on occurrences of other items.

TID	Items
1	Bread, Coke, Milk
2	Beer, Bread
3	Beer, Coke, Diaper, Milk
4	Beer, Bread, Diaper, Milk
5	Coke, Diaper, Milk

```
Rules Discovered:
{Milk} --> {Coke}
{Diaper, Milk} --> {Beer}
```

© Tan,Steinbach, Kumar Introduction to Data Mining 4/18/2004 23

#### **Association Rule Discovery: Application 1**

- Marketing and Sales Promotion:
  - Let the rule discovered be

```
{Bagels, ... } --> {Potato Chips}
```

- Potato Chips as consequent => Can be used to determine what should be done to boost its sales.
- Bagels in the antecedent => Can be used to see which products would be affected if the store discontinues selling bagels.
- Bagels in antecedent and Potato chips in consequent
   Can be used to see what products should be sold with Bagels to promote sale of Potato chips!

© Tan,Steinbach, Kumar Introduction to Data Mining 4/18/2004 24

#### **Association Rule Discovery: Application 2**

- Supermarket shelf management.
  - Goal: To identify items that are bought together by sufficiently many customers.
  - Approach: Process the point-of-sale data collected with barcode scanners to find dependencies among items.
  - A classic rule --
    - If a customer buys diaper and milk, then he is very likely to buy beer.
    - So, don't be surprised if you find six-packs stacked next to diapers!

© Tan,Steinbach, Kumar

Introduction to Data Mining

4/18/2004

4/18/2004

25

#### **Association Rule Discovery: Application 3**

- Inventory Management:
  - Goal: A consumer appliance repair company wants to anticipate the nature of repairs on its consumer products and keep the service vehicles equipped with right parts to reduce on number of visits to consumer households.
  - Approach: Process the data on tools and parts required in previous repairs at different consumer locations and discover the co-occurrence patterns.

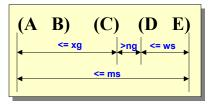
© Tan, Steinbach, Kumar Introduction to Data Mining

# **Sequential Pattern Discovery: Definition**

 Given is a set of objects, with each object associated with its own timeline of events, find rules that predict strong sequential dependencies among different events.

$$(A B) (C) \rightarrow (D E)$$

 Rules are formed by first disovering patterns. Event occurrences in the patterns are governed by timing constraints.



© Tan,Steinbach, Kumar

Introduction to Data Mining

4/18/2004

27

# **Sequential Pattern Discovery: Examples**

- In telecommunications alarm logs,
  - (Inverter\_Problem Excessive\_Line\_Current)(Rectifier Alarm) --> (Fire Alarm)
- In point-of-sale transaction sequences,
  - Computer Bookstore:

Athletic Apparel Store:

(Shoes) (Racket, Racketball) --> (Sports\_Jacket)

© Tan,Steinbach, Kumar Introduction to Data Mining 4/18/2004 28

### Regression

- Predict a value of a given continuous valued variable based on the values of other variables, assuming a linear or nonlinear model of dependency.
- Greatly studied in statistics, neural network fields.
- Examples:
  - Predicting sales amounts of new product based on advetising expenditure.
  - Predicting wind velocities as a function of temperature, humidity, air pressure, etc.
  - Time series prediction of stock market indices.

© Tan,Steinbach, Kumar

Introduction to Data Mining

4/18/2004

29

### **Deviation/Anomaly Detection**

- Detect significant deviations from normal behavior
- Applications:
  - Credit Card Fraud Detection

2992 1003 VISA

 Network Intrusion Detection



Typical network traffic at University level may reach over 100 million connections per day

© Tan,Steinbach, Kumar

Introduction to Data Mining

4/18/2004

# **Challenges of Data Mining**

- Scalability
- Dimensionality
- Complex and Heterogeneous Data
- Data Quality
- Data Ownership and Distribution
- Privacy Preservation
- Streaming Data

© Tan,Steinbach, Kumar

Introduction to Data Mining

4/18/2004